theben

309570 02

# **Booster for Dimming**

DMB 1 T KNX (performance upgrade)

4930279

# 1. Designated use

The DMB 1 T KNX booster serves to upgrade the performance of universal dimming actuators of MIX 2 range up to 300 W per channel.

The boosters switches and dims the brightness of different light sources such as incandescent lamps, halogen lamps, HV and LV halogen lamps, (conventional or with electronic transformer) or dimmable LED lamps for 230 V.

The device is designed for installation on DIN top hat rails (in accordance with EN 60715) and conforms with EN 60669-2-1. Only to be used in closed, dry rooms.

# 2. Safety instructions



## **⚠** WARNING

Danger of death through electric shock or fire!

Installation should only be carried out by a professional electrician!

Tampering with, or making modifications to, the device will invalidate the guarantee.

- ➤ Always operate electronic and conventional transformers with the minimum load designated by the manufacturer.
- ➤ When replacing lamps, switch off the power supply (at the appropriate circuit breaker)
- > Do not bypass or short-circuit the dimmer.
- Do not install an isolation or adjustable transformer before the dimmer.
- Do not mix wound and electronic transformers in the installation.
- Correct, automatic load detection is only possible with a connected load.
- Only use transformers approved by the manufacturer for dimmer operation.

# 3. Description

DMB 1 T KNX (performance upgrade)

- 1 channel for 5-300 W incandescent lamps
- For performance upgrade of DMG 2 T KNX and DME 2 T KNX

## DMB 1 T KNX (performance upgrade/ booster)

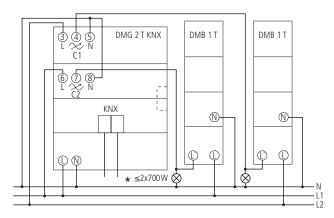


#### Status LED

LED flashes	mains on
LED flashes permanently	dimming
LED flashes quickly	error of excess temperature

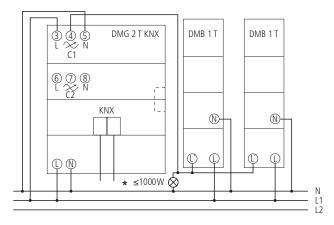
# 4. Electrical connection

## Performance upgrade up to 2 x 700 W



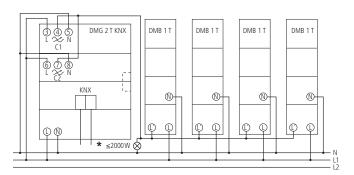
➤ Maintain ventilation space of 8 mm right and left.

### Performance upgrade up to 1000 W



- \* Incandescent lamp load
- ➤ Maintain ventilation space of 8 mm right and left.

# Performance upgrade up to 2000 W (parallel operation for dimmer)

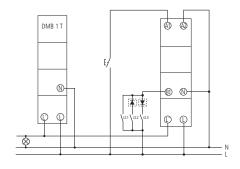


- \* Incandescent lamp load
- > Maintain ventilation space of 8 mm right and left.
- ➤ Connect max. 2 boosters DMB 1 T KNX per dim channel.
- Connect max. 4 boosters DMB 1 T KNX in parallel operation.

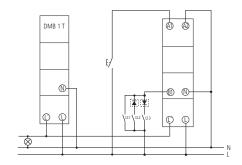
The performance upgrade must only be operated on the same line conductor as the relevant channel of the dimmer (DMG 2 T KNX/DME 2 T KNX).

Dimming booster DMB 1 T KNX can also be used with universal dimmer DIMAX 532 (5320001) plus or DIMAX 534 plus (5340001); the dimming output is then extended by 300 W.

➤ Connect max. 1 dimming booster DMB 1 T KNX per DIMAX 532/534.



Connection with DIMAX 532 plus (5320001)



Connection with DIMAX 534 plus (5340001)

## 6. Technical data

Operating voltage: 230 V AC +10 % −15 %

Frequency: 50 HzStandby min.: 0.2 W

• Permissible ambient

temperature: -5 °C to +45 °C

Protection class: Il subject to correct installation
Protection rating: IP 20 in accordance with EN 60529

Load types: R/L/C
Incandescent lamp load: 300 W
Halogen lamp load: 300 W
Inductive load: 300 W
Electronic transformers: 300 W

• Max. load with dimmable 230 V LED lamps: 45 W

• Min. switching capacity: 5 W

Dimming outputs > 1000W for professional use only

Observe deviating technical data on the device rating plate! Technical changes reserved.

The ETS database is available at www.theben.de

Please refer to the KNX Handbook for detailed functional descriptions.

Service address

Theben AG Hohenbergstr. 32 72401 Haigerloch GERMANY

Phone +49 7474 692-0 Fax +49 7474 692-150 Hotline

Telephone +49 7474 692-369 Fax +49 7474 692-207 hotline@theben.de

Addresses, telephone numbers etc. www.theben.de